


LS1 LED - BLACK OPTIC

PROJECT FIRM TYPE DATE



Narrow, linear luminaire with specially formulated **BLACK OPTIC** that allows the unilluminated fixture to seamlessly blend in to dark environments. Suspended, surface or wall mount installation. For custom mounting consult factory.

FEATURES

- BLACK OPTIC
- 100% Direct Lighting
- Available In Made To Measure Lengths Accurate Up To 1/16"
- Patterns Available (See Page 3)
- CRI 90+ Standard; R9>50
- 5 Year, 50,000 Hour Fixture Warranty
- 2700K, 3000K, 3500K, 4000K & 5000K Color Temperatures Available
- Available with PoE

APPLICATIONS	Offices Lobbies	Retail Stores Restaurants	Reception Areas & Corridors
APPLICATIONS	Offices, Lobbies	, Relaii Stores Restaurants,	Reception Areas & Comuons

Extruded Aluminum Housing with Die Cast Ends. CONSTRUCTION **OPTICS BLACK OPTIC** Formed Steel Gear Tray

WARRANTY 5 Year Limited Warranty (Covers Standard Components) **FINISH** Standard Powder-Coated Black. Custom RAL Colors Available

FIXTURE RATINGS & CERTIFICATIONS FTI Listed

Union Made Made In The USA Damp Location Rated





DRIVERS & SENSORS

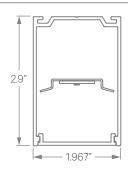
For Wiring Diagrams and Sensor Information Click Here



ELECTRICAL

Integral Driver with 0-10V, 1% Dimming Standard. Several Driver Options Available

EXTRUSION DIMENSIONS



ORDERING

LS1 LED - BKO™

2 1-FIXTURE ID

2 - 2 ft 4 - 4 ft

8 - 8 ft X'-X" - Specify Length

PAT - Pattern (Consult Factory)

27 - 2700K/90 CRI

50 - 5000K/90 CRI TW* - Tunable White

*Must use DMX or TW10 Driver

6 4 - LED SYSTEM

LTG1 - Standard LTG2 - Low

LTG3 - High

LTGC - Custom Output

2 - LENGTH

3 - COLOR TEMP

30 - 3000K/90 CRI

35 - 3500K/90 CRI

40 - 4000K/90 CRI

6 - DRIVER 5 - VOLTAGE

UNV - Universal

(120/277V)

LTEA - Lutron 2-wire 1% Dimming (120V only) LDE1 - Lutron Digital EcoSystem

DB - Standard 1% Dimming (0-10V)

LDE5 - 5 Series EcoSystem; 5% Dimming

DALI - DALI-2 Driver

PoE - Power over Ethernet. Consult Factory for Compatibility

DMX - For Color Tuning and RGBW (Remote)

TW10 - Dual Channel, O-10V For Color Tuning (CCT and Intensity Control)

7-FINISH

W - White (Standard) BLK* - Black CC* - Custom Color (provide RAL number**) CWF* - Custom Wood Finish

(provide color**)

*White cord and canopy provided. Must specify for other requests. **(See here for finish options)

8 - MOUNTING

AC - Air Craft Cable (50") **SM** - Surface Mount WM - Wall Mount

PS-X" - Pendant Stem (12", 24", 36', or 48")

*For Perimeter Mount see LSR1 spec sheet.

9 - CONTROL (Optional)

EIS - Enlighted Sensor

WISD - Wattstopper Daylight Sensor

WISM - Wattstopper Occupancy Sensor

SLS - SensiLUM Sensor

ACS - Acuity Controls nLight System

CCS - Casambi Compatible ECS - Eaton WaveLinx System

*For other control systems not listed consult factory

10 - OTHER OPTIONS

EMCKT - Emergency Circuit

Updated: 06/24/2020

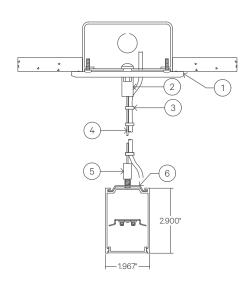


LS1 LED - BLACK OPTIC

DATE PROJECT FIRM TYPE

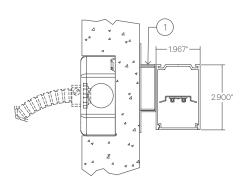
MOUNTING OPTIONS

AC - Air Craft Cable (50")



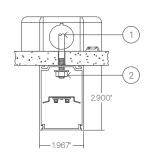
- 1 5" Round Canopy (Standard White Finish)
- 2 Canopy Retainer
- 3 SJT Cord (Standard White)
- 4 Air Craft Cable
- **5** Gripper
- 6 Hanging Bracket

WM - Wall Mount



1 - 0.75" Wall Mount Bracket

sm - Surface Mount



- 1 Threaded Rod (not supplied)
- 2 1/4-20 Nut (not supplied)



LS1 LED - BLACK OPTIC


DATE PROJECT FIRM TYPE

PATTERNS

Patterns feature illuminated corners and angles. Must consult factory for custom corners, patterns and elevations.



Square Patterns



X Patterns



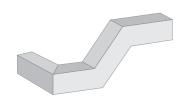
T Patterns



Custom Angles

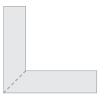


Custom Patterns



Custom Elevations

LENS CUT



Mitered